B66 ZIP

BARIL

STYLE × FUNCTION

The ZIP Collection, launched in 2004, is the ultimate timeless faucet collection. With its sleek design and rounded shapes, this faucet gives a firmly modern look that brings a sophisticated ambiance to your bathroom. Its slender tubular line comes into resonance with the decor which suits you the most, always with elegance... Try it in matte black finish for a chic and trendy result!









Single hole lavatory faucet, drain included

BARI STYLE × FUNCTION

Flawless finish

Multiple finishes available to give a personal touch to your faucet. Made with best technologies available

Adjustable aerator


Allows adjustments in the water stream's direction by the touch of a finger

Swivel spout

This integrated swivel mechanism allows to reach every area of the sink

European cartridge

Made with high performance ceramic, this cartridge is amongst the most durable on the market



Refined design

Timeless slender tubular lines with very good ergonomics

Streamlined look

BARiL uses push-button drains, therefore eliminating the need for an unsightly rod

High quality material

BARiL faucets last longer because they are forged of solid brass thicker than average

Easy installation

Very sturdy installation using a thick threaded rod with a special tightening tool included in the box



BARIL

equals

quality



available







Durable ceramic cartridge

Ensures the perfect stream









BARiL's finishes

Because we are convinced that you want access to the very best options, BARiL offers a large variety of finishes for all of its collections. Shipping delays vary between 48 hours and 4 weeks, depending on the finish. Take advantage of the wide array of colors and have fun imagining all the possibilities.

















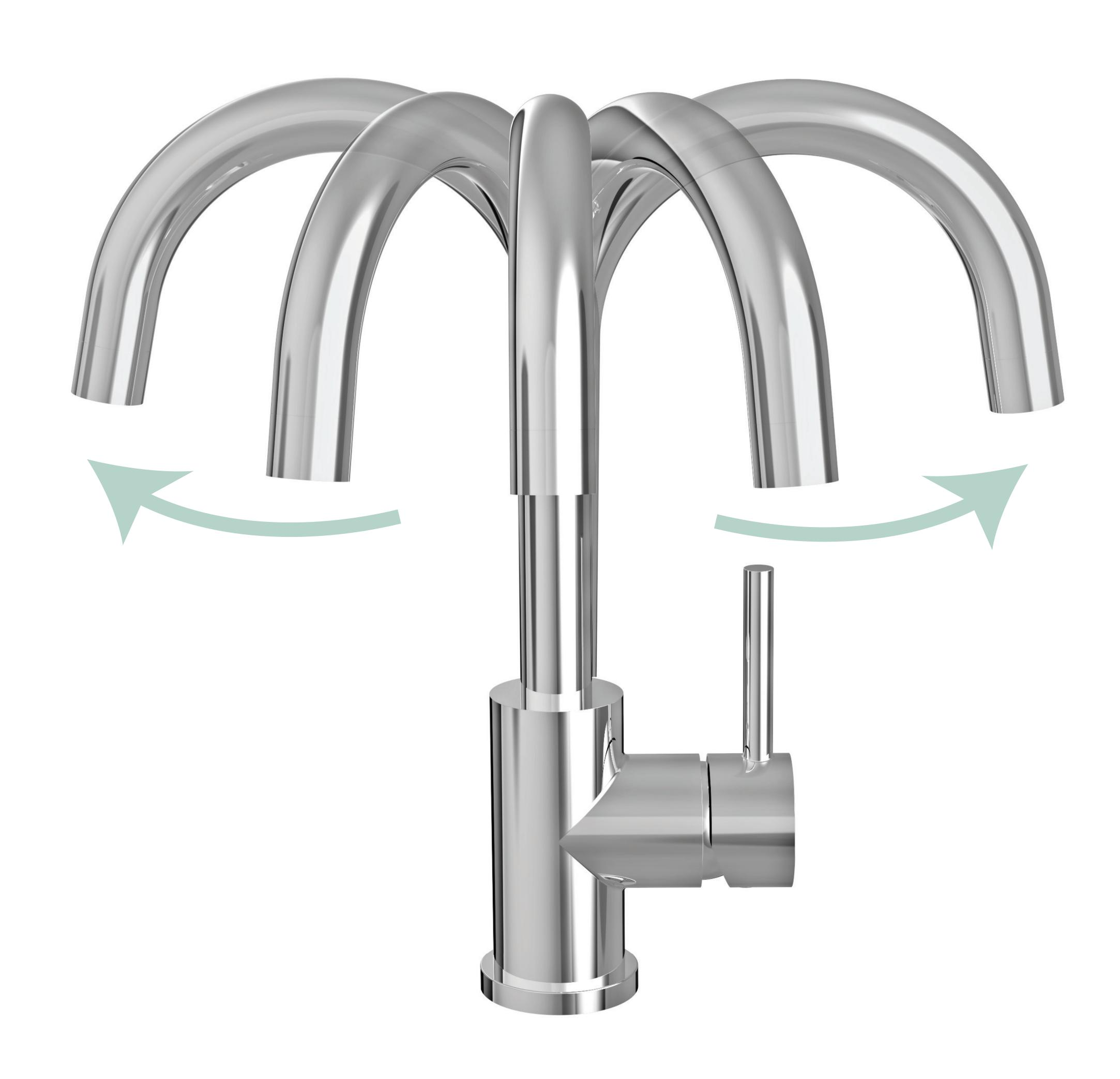




360° Swivel Spout

Allows to reach all areas of the sink comfortably and with ease.

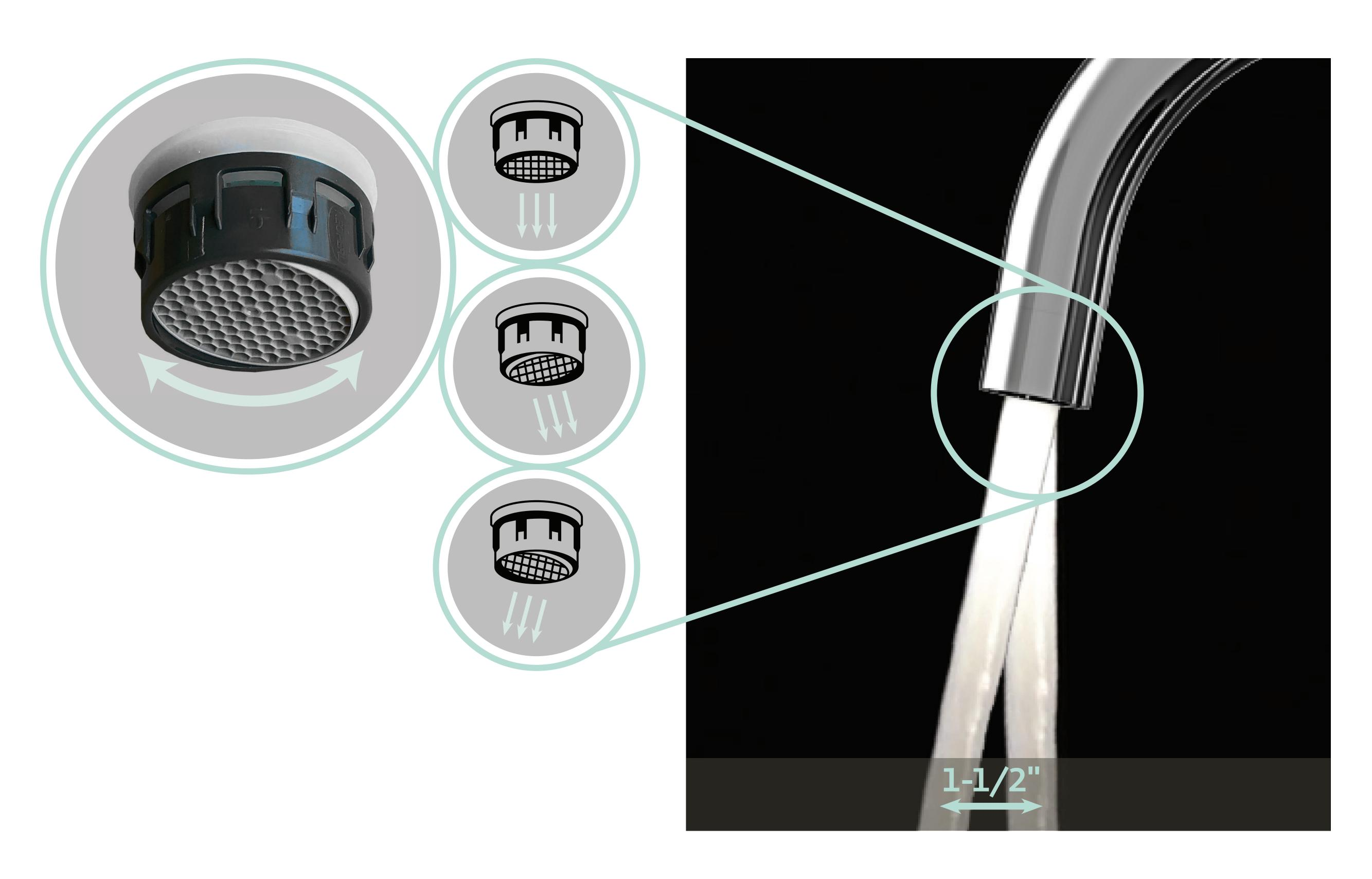




Adjustable Aerator ____

Our German-made swivel aerator lets you direct the flow where you want it. No more splashing!





BARiL is supporting the environment by offering options to reduce the water flow thereby economising your water usage

B66-1030-1PL-xx	B66-1030-1PL-xx-120	B66-1030-1PL-xx-100	B66-1030-1PL-xx-050
1.5 gpm - 60 psi	1.2 gpm - 60 psi	1.0 gpm - 60 psi	0.5 gpm - 60 psi
5,7 l/min - 60 psi	4,5 l/min - 60 psi	3,7 l/min - 60 psi	1,9 l/min - 60 psi

Attention to Detail_

BARiL faucets are designed with both style and function in mind. The integration of the swivel mechanism in the faucet body, is only one example of our dual design thinking.



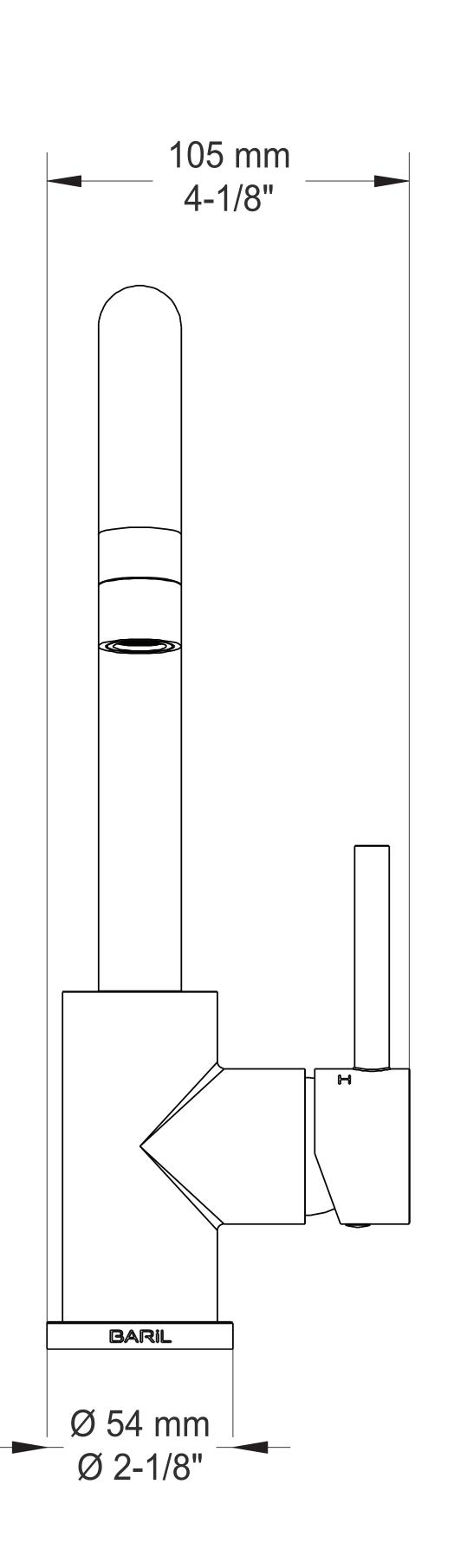
Dimensions:

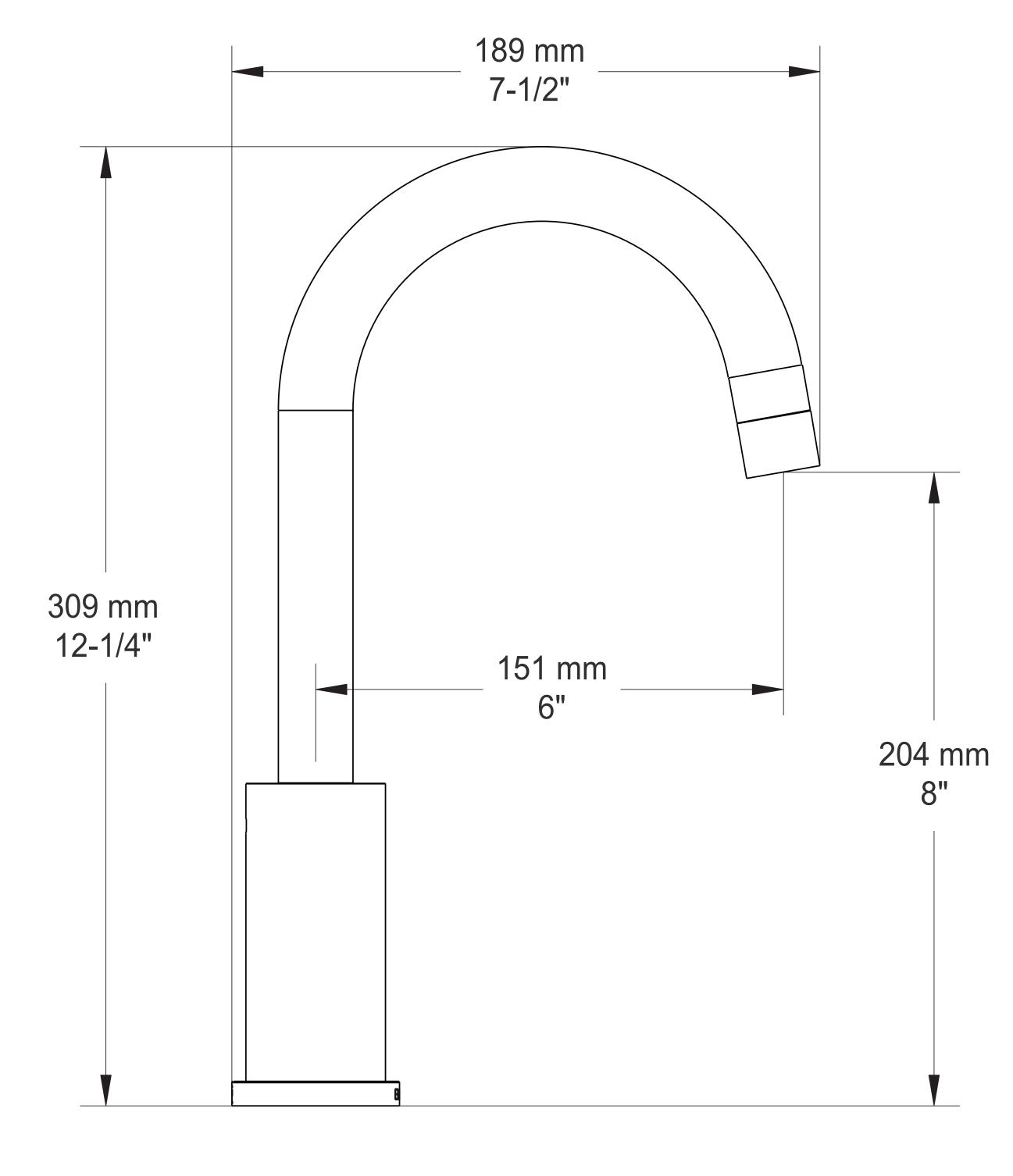
Model: B66-1030-1PL-xx

Faucet height: 12-1/4"

Aerator clearance: 8"

Spout reach: 6"





Push-Button Drain

With its large cap, the BARiL push-button drain looks more elegant than regular drains. It is also quicker and easier to install since there are no unsightly rods to adjust.



Impeccable design

The large cap covers the whole drain, giving it a high-end look.

Specifications:

Model: REN-8422-02-xx

Diameter of the cap: 2-5/8"

Drain hole size: 1-3/4"

Rubber gaskets: Included

Overflow

The included drain is one with overflow (po plug). For a drain whitout overflow (co plug), order B66-1030-00L-xx and REN-8403-02-xx or REN-8423-02-xx separately.

Adaptable length

The length between the metal ring and the end of the threaded pipe is 3-1/8" (80 mm), making it a fit for every sinks.

Robust tightening nut

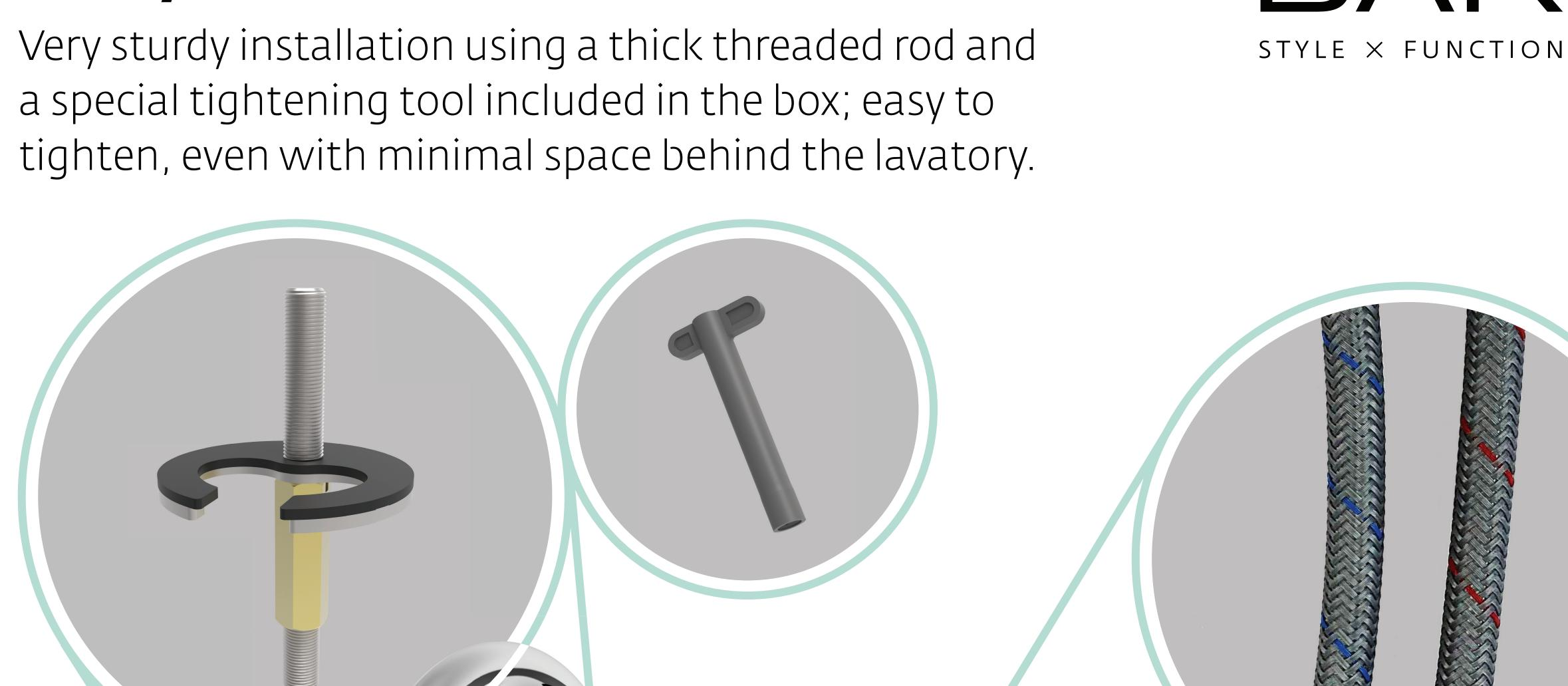
Very sturdy installation thanks to a long and easy to tighten brass nut.

High quality material

BARiL drains last longer because they are made of solid brass thicker than average.

Easy installation

BARIL



Softpex Supply Lines

Color coded, corrosion and kink resistant, our supply lines are equipped with swivel connection nuts to facilitate the connection to water inlets and avoid twisting.